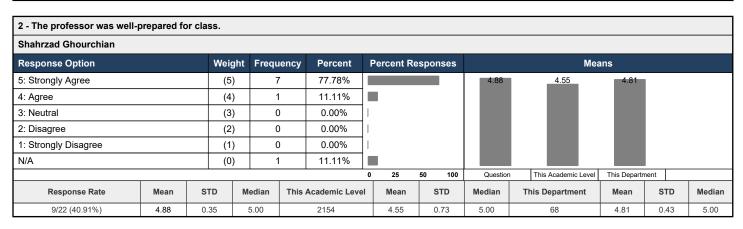
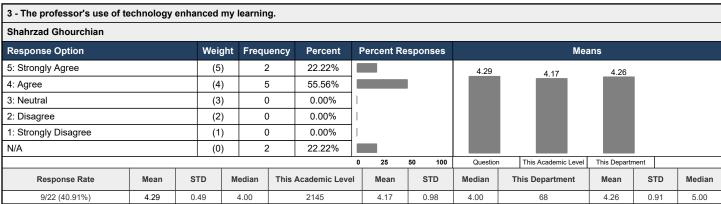
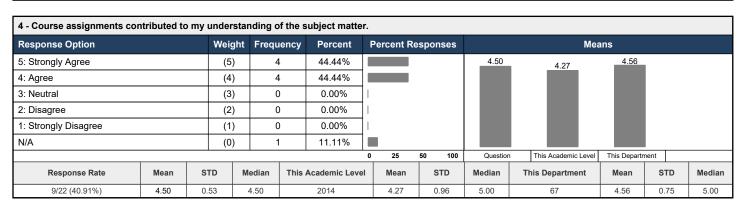
Course: EC-311-A: Macroeconomic Theory A-2022-FA-EC-311-A

Instructor: Shahrzad Ghourchian \*

1 - Please indicate the tead	hing mode o	of this class:														
Response Option		Weight	Freque	ncy	Percent Percent Responses							Mea	ans			
Primarily In-Person		(1)	10		100.00%											
Hybrid/Mixed Modes		(2)	0		0.00%	1				1.00		1.04	1.03	_		
Primarily Virtual		(3)	0		0.00%	1										
						0	25	50	100	Question		This Academic Level	This Departr	nent		
Response Rate	Mean	STD	Median	This	Academic Leve	el	Mean		STD	Median	Т	his Department	Mean	STE	)	Median
10/22 (45.45%)	1.00	0.00	1.00		2036		1.04		0.26	1.00		69	1.03	0.24	ı	1.00
lecture based classes     in-person only																

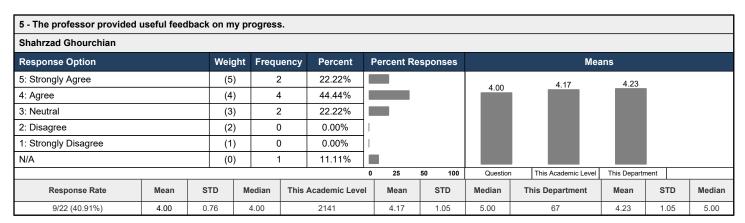






Course: EC-311-A: Macroeconomic Theory A-2022-FA-EC-311-A

Instructor: Shahrzad Ghourchian \*

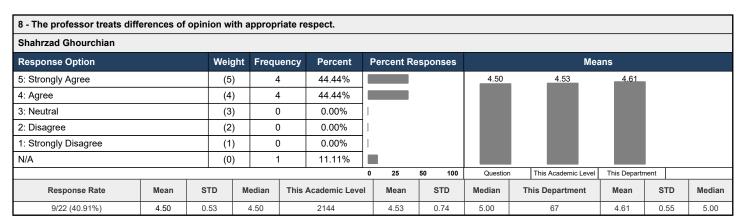


Shahrzad Ghourchian													
Response Option		Weig	ght Fr	equency	Percent	Percent F	Respo	nses		Me	ans		
5: Strongly Agree		(5	)	4	44.44%				4.38	4.43	4.37		
4: Agree		(4)	)	3	33.33%								
3: Neutral		(3	)	1	11.11%								
2: Disagree		(2)	)	0	0.00%								
1: Strongly Disagree		(1)	)	0	0.00%								
N/A		(0)	)	1	11.11%								
					•	0 25	50	100	Question	This Academic Level	This Departm	ent	
Response Rate	Mean	STD	Media	n This	Academic Leve	el Mean		STD	Median	This Department	Mean	STD	Median
9/22 (40.91%)	4.38	0.74	4.50		2140	4.43		0.85	5.00	66	4.37	0.93	5.00

Shahrzad Ghourchian													
Response Option		Weig	ht Frequ	iency	Percent	Percent F	Respo	onses		Me	ans		
5: Strongly Agree		(5)	į	5	55.56%				4.38	4.33	4.33		
4: Agree		(4)		1	11.11%								
3: Neutral		(3)	2	2	22.22%								
2: Disagree		(2)	(	)	0.00%								
1: Strongly Disagree		(1)	(	)	0.00%								
N/A		(0)		1	11.11%								
		<u> </u>				0 25	50	100	Question	This Academic Level	This Departn	nent	
Response Rate	Mean	STD	Median	This	Academic Leve	el Mean		STD	Median	This Department	Mean	STD	Median
9/22 (40.91%)	4.38	0.92	5.00		2147	4.33		0.91	5.00	67	4.33	0.81	5.00

Course: EC-311-A: Macroeconomic Theory A-2022-FA-EC-311-A

Instructor: Shahrzad Ghourchian \*

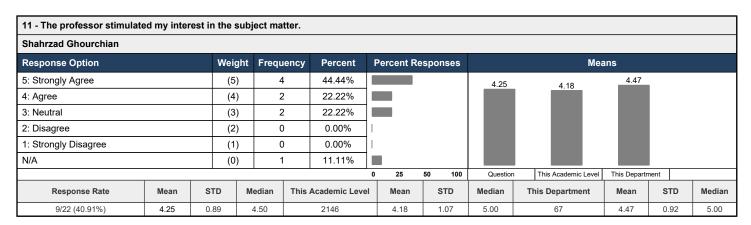


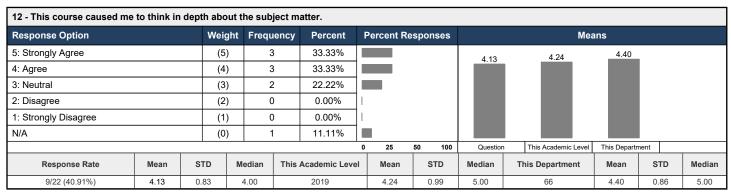
Shahrzad Ghourchian														
Response Option	Response Option				Percent	Perc	cent Re	espor	ises			Means		
5: Strongly Agree		(5	5)	4	44.44%					4.38	4.38	4.59		
4: Agree		(4	1)	3	33.33%									
3: Neutral		(3	3)	1	11.11%									
2: Disagree		(2	2)	0	0.00%	1								
1: Strongly Disagree		(1	1)	0	0.00%									
N/A		(0	))	1	11.11%								l	
					•	0	25	50	100	Question	This Academic Le	vel This Departr	ment	
Response Rate	Mean	STD	Me	edian Th	s Academic Lev	el	Mean	s	TD	Median	This Department	Mean	STD	Median
9/22 (40.91%)	4.38	0.74		1.50	2144		4.38	0	.90	5.00	67	4.59	0.70	5.00

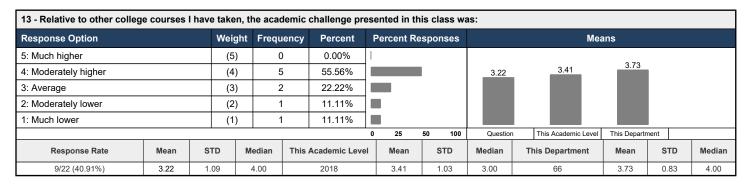
Shahrzad Ghourchian													
Response Option		Weig	ht Frequ	iency	Percent	Percent R	espo	nses		ans	ıs		
5: Strongly Agree		(5)	4	1	44.44%				4.57	4.47	4.63		
4: Agree		(4)	3	3	33.33%								
3: Neutral		(3)	(	)	0.00%	1							
2: Disagree		(2)	(	)	0.00%								
1: Strongly Disagree		(1)	(	)	0.00%								
N/A		(0)	2	2	22.22%								
						0 25	50	100	Question	This Academic Level	This Departm	nent	
Response Rate	Mean	STD	Median	This /	Academic Leve	I Mean		STD	Median	This Department	Mean	STD	Median
9/22 (40.91%)	4.57	0.53	5.00		2146	4.47		0.80	5.00	67	4.63	0.63	5.00

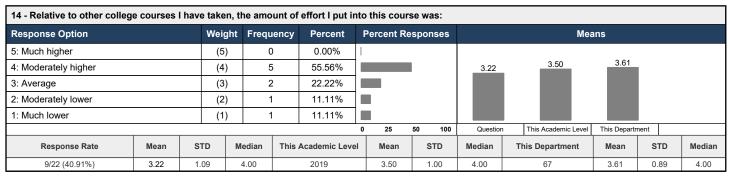
Course: EC-311-A: Macroeconomic Theory A-2022-FA-EC-311-A

Instructor: Shahrzad Ghourchian \*





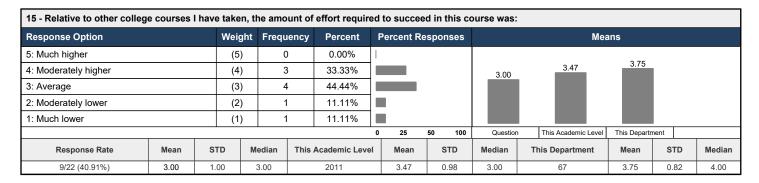




Course: EC-311-A: Macroeconomic Theory A-2022-FA-EC-311-A

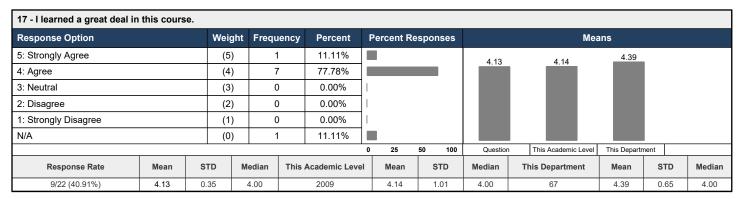
Instructor: Shahrzad Ghourchian \*

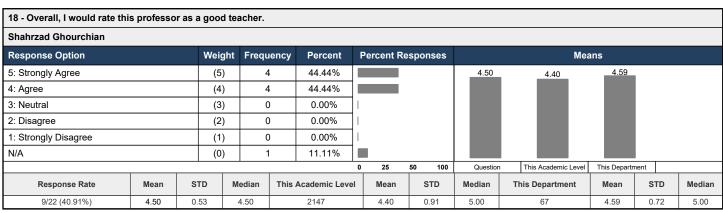
**Response Rate:** 10/22 (45.45 %)



16 - On average, about how many hours per week did you spend on this course, including attending classes, studying, doing readings, writing papers, and other course-related assignments? Please be sure to include your hours spent in the class with all the other work you do for the course in an average week.

Response Option		Weight	Freque	ncy Percent	Percent Re	esponses					
4		(4)	1	12.50%			7.75	8.03	8.15		
6		(6)	2	25.00%							
8		(8)	2	25.00%							
10		(10)	3	37.50%							
		•		•	0 25	50 100	Questio	This Academic Level	This Departn	nent	
Response Rate	Mean	STD	Median	This Academic Leve	el Mean	STD	Median	This Department	Mean	STD	Median
8/22 (36.36%)	7.75	2.25	8.00	1991	8.03	3.64	8.00	65	8.15	3.09	8.00

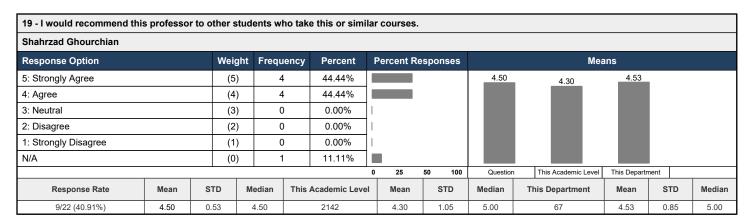


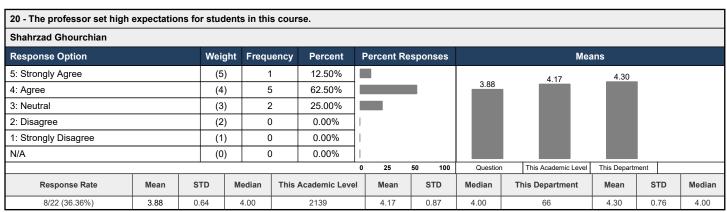


Course: EC-311-A: Macroeconomic Theory A-2022-FA-EC-311-A

**Instructor:** Shahrzad Ghourchian \*

**Response Rate:** 10/22 (45.45 %)





# 21 - Comment on the aspects of this course that were most effective and least effective in promoting your learning: Shahrzad Ghourchian Response Rate 5/22 (22.73%)

- Doctor G really had our interests at heart. She made sure to slow down, and go slower when we needed to. Dr G always made sure we were able to understand, made herself available.
- Very kind teacher who cares about the wellbeing of her students and whether they are learning. I appreciate that she doesn't give unnecessary busy work and takes time to go over everything very in depth in class and on assignments.
- Dr. G was great with making sure everyone was engaged in the class. She would come around the whole time we would be doing in class assignments to make sure everyone was understanding the assignment.
- · Most effective: examples with numbers
- going over the exams was very effective in understanding the material. The least effective way of promoting our learning was not going over the homework every time.

22 - The instructor fostered an atmo	osphere of respe	ct related to i	ndividual dif	ferences.
Response Option	Weight	Frequency	Percent	Percent Responses
Strongly Agree	(5)	4	50.00%	
Agree	(4)	3	37.50%	
Neutral	(3)	1	12.50%	
Disagree	(2)	0	0.00%	1
Strongly Disagree	(1)	0	0.00%	
Response Rate	8/22 (36.36%)			

Course: EC-311-A: Macroeconomic Theory A-2022-FA-EC-311-A

**Instructor:** Shahrzad Ghourchian \*

**Response Rate:** 10/22 (45.45 %)

23 - The instructor promoted meaning	ful discussion	s and dialogu	e which inco	orporated diverse persp	pectives.
Response Option	Weight	Frequency	Percent	Percent Responses	
Strongly Agree	(5)	4	50.00%		
Agree	(4)	4	50.00%		
Neutral	(3)	1	12.50%		
Disagree	(2)	0	0.00%	I	
Strongly Disagree	(1)	0	0.00%	1	
Response Rate	8/22 (36.36%)				

#### 24 - What were the strengths of this course related to a culture of inclusion and issues of diversity? Please be specific.

### **Shahrzad Ghourchian**

Response Rate 3/22 (13.64%)

- Dr. G was always there to meaningful discussion and connect them to class topics.
- N/A
- we talked about the economy as a whole including laborers and unemployment rates in our country. accounting for everyone living in the country was necassery and showed diversity.

### 25 - How could aspects of this course related to inclusion and diversity be improved? Please offer specific and constructive suggestions.

### **Shahrzad Ghourchian**

Response Rate 2/22 (9.09%)

- N/A
- diversity could be improved in this course through looking deeper into unemployment rates and how minority citizens influence our economy

26 - My Class is:															
Response Option		We	ight	Freque	ncy	Percent	P	Percent Responses Means							
First Year		(	(1)	0		0.00%	1								
Sophomore		(	(2)	0		0.00%	I				3.29				
Junior		(	(3)	5		71.43%					0.20	2.43	2.78		
Senior		(	(4)	2		28.57%									
Graduate Student		(	(5)	0		0.00%	1					_			
N/A		(	(0)	0		0.00%	1								
		,					0	25	50	100	Question	This Academic Level	This Departr	nent	
Response Rate	Mean	STD	М	edian	This A	cademic Leve	ı	Mean		STD	Median	This Department	Mean	STD	Median
7/22 (31.82%)	3.29	0.49		3.00		1990		2.43	T	1.13	2.00	64	2.78	1.20	3.00

